Coaches and Managers Meeting 2023

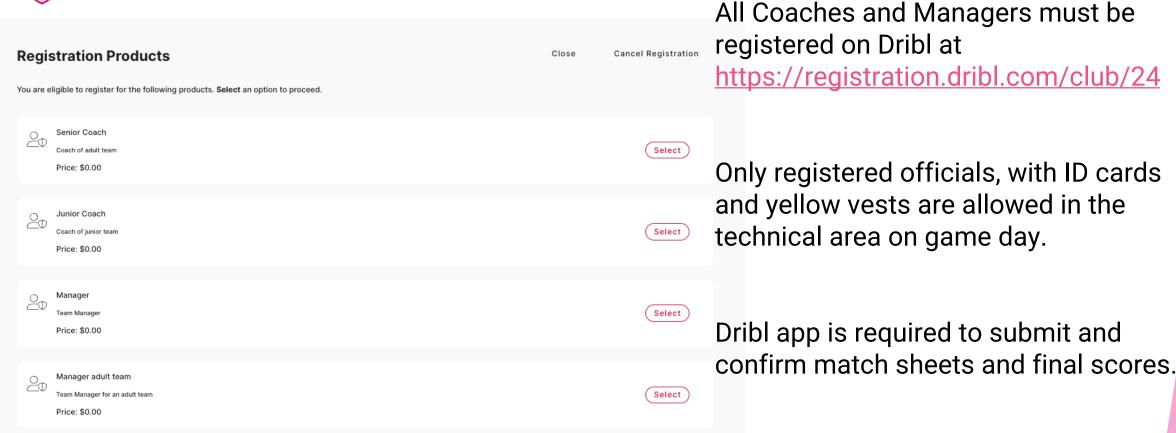
Russell Lea Women's Soccer Club





Registering as a Coach or Manager on Dribl





2023 Season Timeline



Club Communication

Team App

www.rlwsc.teamapp.com



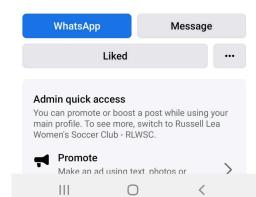
Facebook

www.facebook.com/RLWSClub



Russell Lea Women's Soccer Club - RLWSC





Website

https://www.rlwsc.com.au/for-coaches-managers



HOME ABOUTUS OUR TEAMS PLAY WITH US RESOURCES NEWS CONTACT

COACH & MANAGERS



COACHES & MANAGERS HANDBOOK

Information to get through the season for the wonderful valunteers who take on the role of coach or manager.

REFEREE PAYMENT FORM

The necessary paperwork for paying and claiming game day referees.

DRIBL - MATCH DAY

Match day instructions for team officials

WET WEATHER



WET WEATHER - TRAINING

Training - check field closures from the City of Canada Bay Council. Wet Weather Hotline - 9911 6375.

WET WEATHER - GAME DAYS

Game Day - check field status on the CDSFA Dribl app/website

Always check match status on Dribl in case your game is moved to an all weather field

- · Pending Match going ahead
- · Washout Rescheduled Match is
- postponed and will be rescheduled
- . Washout Cancelled Match is cancelled

CANTEEN/GO DUTY



WEEKLY TEAM ROSTER

Rosters for Canteen Duty, field set up and

CANTEEN/ROSTER INSTRUCTIONS

field pack away.

Instructions for what you need to do when it is your teams turn to run the canteen and ground official duties

GROUND OFFICIALS INFORMATION

Additional information for the ground official volunteers

OTHER MATCH DAY RESOURCES



DRAWS, RESULTS & TABLES

Keep up to date with fedures, results, and leaderboards on Dribl

FFA COACHING RESOURCES

Free coaching resources from Football Australia

RULES OF THE ASSOCIATION

The rules that govern all CDSFA


MINITILDAS RULES

Format and rules of the Minitidas competition

IFAB LAWS OF THE GAME

Laws of the game as set out by the International Football Association

Wet Weather



Training

- If fields are closed do not train at QEP!
- Canada Bay Council will update field status by 2pm. You can check that here: www.canadabay.nsw.gov.au/lifestyle/sportsand-recreation/wet-and-recreation
 Or you can ring their hotline at 9111 6375
- We will put out an alert on TeamApp

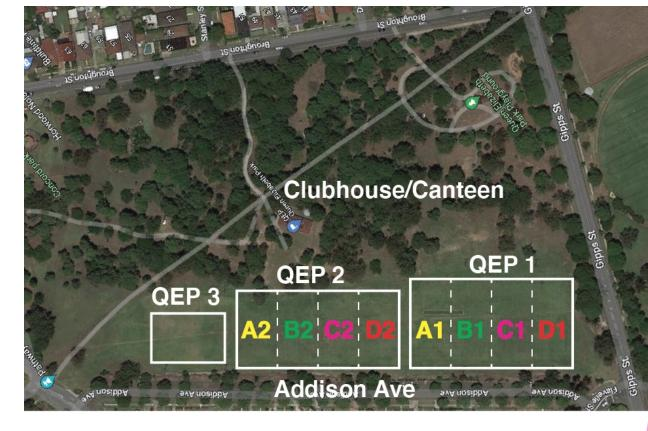
Game Day

- The only place to check if a game is cancelled or rescheduled is on Dribl!
- Games may be rescheduled or transferred to a different field at late notice
- Check the draw at https://cdsfa.dribl.com/
- PENDING Game is going ahead as scheduled
- WASHOUT RESCHEDULED Game will be rescheduled to a later date
- WASHOUT CANCELLED Game is washed out and will not be rescheduled

Training Nights



- Only train at QEP in your scheduled slot.
- Make sure players wear shin pads at both games and training!
- If you need equipment, contact Equipment Coordinator



QEP 1 and 2 are booked on Tuesday, Wednesday, and Thursday nights. The training scheduled will be uploaded to website. If you haven't booked in a training time yet, contact secretary@rlwsc.com.au

Match Day - Competition Rules

Age	Number of Players	Match Duration	Ball Size	Field Size	Goal Size	Premiership
Minitildas	4 + 3 subs	2 x 20 mins	3	Quarter	2 x 1m	N 🥡
u8-u9	7 + 4 subs	2 x 20 mins	3	Small	3 x 2m	N 🎒
u10,u11,u12	9 + 4 subs	2 x 25 mins	4	Half	5 x 2m	N
u13-u14	11 + 5 subs	2 x 30 mins	5	Full	Full	Y
u15-u16	11 + 5 subs	2 x 35 mins	5	Full	Full	Y
WIL, AA, o35	11 + 5 subs	2 x 45 mins	5	Full	Full	Y

Only registered players who are on the match sheet are allowed to play! Take note of the maximum number of subs allowed for each age group.



Match Day – Field Set Up

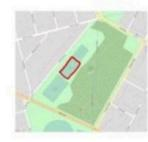
If you are the first team to play on a field at QEP, you will need to set up the field, using the carts in the clubhouse

QEP2 & Mini (u8 & u9)



what's in the cart

- QEP1 tear-drop flag
- 13 stools
- 6 posts
- · 2 bags blue net
- Ground Official vest
- hammer
- peg
- · 2 reels rope
- metal rope stakes
- hammer
- ladder
- esky for icepack



- Nets/Goals
- Corner flags
- Boundary Ropes
- Bench Seats
- Ice Pack

If you are the last team to play, you will need to pack up the fields and return equipment to the clubhouse

Referee Fees



- Referees must be paid in cash every game (home + away).
- Try and have the correct change
- Make sure you fill out the reimbursement form completely and get the ref to sign it at every match!

2023 Fees

Referee	Assistant Referee
\$12.50	-
\$20	\$10
\$25	\$15
\$35	\$17
\$40	\$20
	\$12.50 \$20 \$25 \$35



Referee Fees Claim Form 2023 Team:

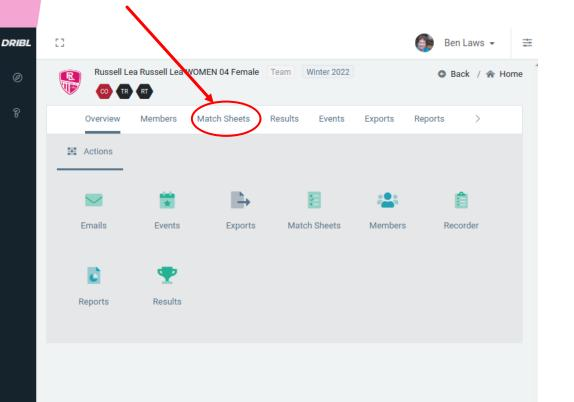
Manager phone & email:

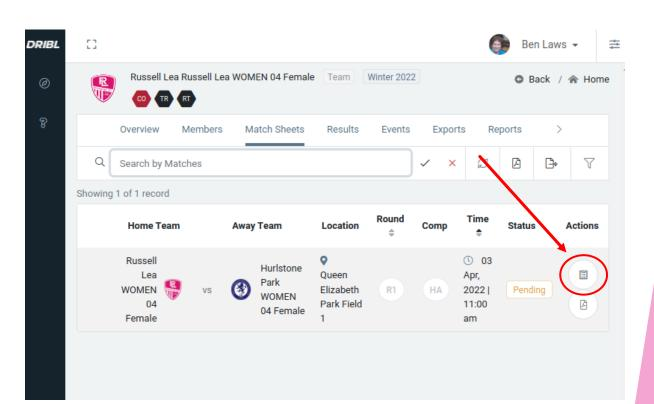
Round 1 Date:		Amount Pd	Signed Ref	Signed Mgr
Opposition:	Referee			
Field:	Assistant Ref 1			
	Assistant Ref 2			

Round 2 Date:		Amount Pd	Signed Ref	Signed Mgr
Opposition:	Referee			
Field:	Assistant Ref 1			
	Assistant Ref 2			

Match Sheets - Before the game

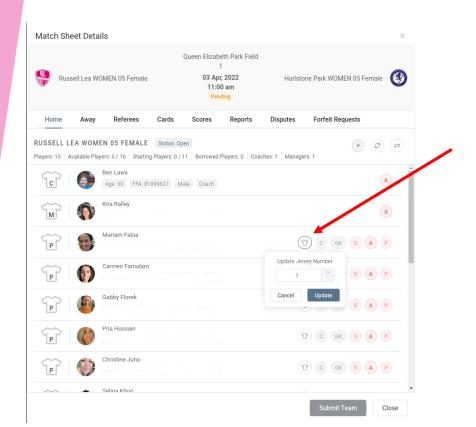
- Make sure you have downloaded the Dribl app on your phone
- Before the match, log into Dribl, select your team, and click on the match sheet for your upcoming game

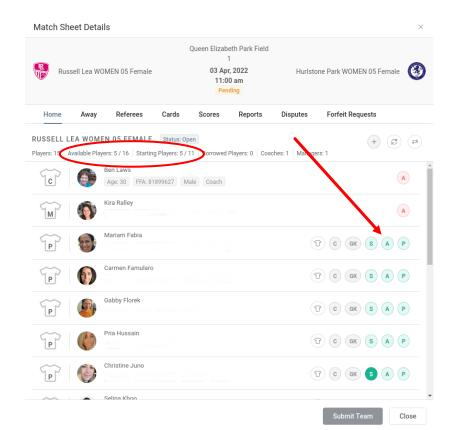




Match Sheets - Before the game

- Select the players that will be playing the game. Make sure you don't exceed the maximum number of players your team can have
- Make sure players shirt numbers are correct





- S = starting
- A = available
- P = played
- GK = goal keeper
- C = captain

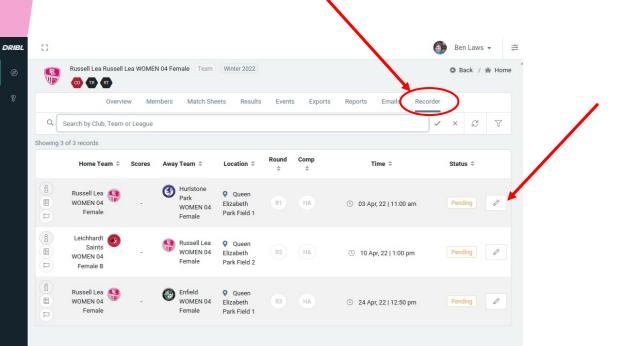
Match Sheets - Before kickoff

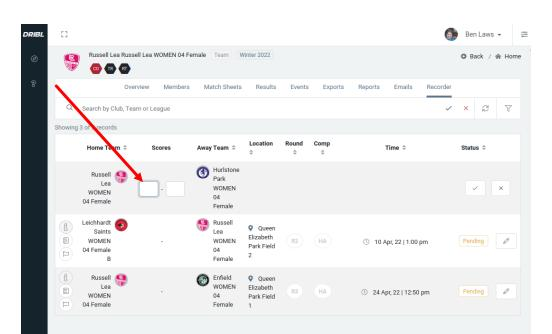
- Submit your match sheet. The opposition team and referee will now be able to view your ID cards
- Click on 'View Player ID cards' for the ID check. Make sure all players on the opposition team match the ID cards.
- Click Confirm Team to say ID check complete. The match can now start!



Match Sheets – After the match

- Confirm the score with the referee
- Make sure the referee notes down any injuries in the notes section of the match sheet (important for insurance claims afterwards)
- Record the score in Dribl under the recorder tab. Scores must be entered within 24 hours.





Borrowing Players

- Dribl doesn't filter player eligibility! If you borrow a player, you need to make sure you follow association rules. I recommend you check with Frank
 (juniors_coordinator@rlwsc.com.au) or Paul (registrar@rlwsc.com.au) first!
- A player can only be borrowed 4 times after that they move into the higher team permanently
- A player must play at least 3 games for a team to be eligible for finals
- 5.2.2.1 WITHIN THE SAME DIVISION:- Where two or more teams from the same Club are in the same division, then no interchange of players between those teams is permitted.
- 5.2.2.2 WITHIN THE SAME AGE GROUP:- A player registered and graded in a lower division team can play in a higher division team, but NOT the other way round.
- 5.2.2.3 BETWEEN DIFFERENT AGE GROUPS:- A player registered and graded in a lower age group can play in a higher age group, SUBJECT TO THE FOLLOWING RESTRICTIONS:
 - (a) Non-Premiership Division (U8-U12): When playing one (1) or two (2) years above the player's actual age, a player graded into a Division 1 team can only play into a division 1 team in that higher age group. A player graded into a Division 2 team or lower when playing up one (1) or two (2) years above their actual age may play in any Division in the higher age group. Any player who plays in a non-eligible Division is an ineligible player and will be dealt with as an ineligible player in accordance with the provisions contained within these rules. Note: A non-premiership player playing up in a premiership division must comply with the regulations governing the premiership division.
 - (b) Premiership Divisions: Where the difference in age group is only one year (eg: under 13 to under 14) then a player from the lower age group can play in the higher age group at the same division or higher. eg: a 13/2 player could play in 14/2 or 14/1 but NOT in 14/3. Notwithstanding the foregoing, a maximum of two players from the lowest team in a particular division may play up into the lowest team of the next highest age group. eg: a 15/1 player may play up into a 16/2 team if both of those teams were the lowest graded teams in their respective age groups.
 - (c) Premiership Divisions: Where the difference in age group is two years (eg: under 13 to under 15) then a player from the lower age group can play in the higher age group in any division which is not more than 3 divisions lower than the player's registered division.
 - (d) For reasons of safety, and noting any exemptions elsewhere in these Rules, it is not permitted for a player registered in an under 6 to under 16 age based girls team, or an under 6 to under 18 age based mixed/boys team to play more than two years above the player's age group. For example, a player who turns 10 years of age in the relevant year, and who is registered in either an under 10 or an under 11 team, might play up in an under 12 team but not in an under 13 team.

Rules can be found at

https://www.footballcanterbury.com.au/resources/

Match Day Rules

- Only players and registered coaches and managers are allowed in the technical area on game day.
 Injured players, family, and friends will be asked to move. Coaches and Managers must have their physical ID card and a yellow high vis vest.
- If a team needs to forfeit they must tell the competition secretary
 (competition_secretarty@rlwsc.com.au) with 3 days notice. Otherwise, you will receive a fine from the association For a Sunday game, email the club before 3pm on Friday
- During games, coaches must abide by the RLWSC Player Rotation policy, based on the club ethos
 of fair play and equal opportunity for ALL players.
- Remember that this is community sport there is no place for unsportsmanlike behaviour, and the
 referee has the right to expel a coach, manager, or spectator from a field if necessary.
- Shinpads and correct uniform must be worn by all players. Jewellery (including earrings, rings, piercings, watches, hair clips) is not allowed.

Canteen and Ground Officials Roster

Each team will be rostered on one week during the season to help manage the games at QEP

Ground Officials

- Wear orange vests at ground to help spectators
- Make sure spectators stay behind boundary ropes, matches starts on time, etc.



Canteen



 Volunteers may also need to help run our canteen

Instructions can be found on website

Coach Accreditation

There are 4 coaching courses offered by Football Canterbury



- Grassroots course one 3 hour practical session where you learn the basics of coaching.
 Recommended for all new coaches
- The Skills, Game, and Seniors certificates are more advanced courses, which are run over three sessions.
- Courses can be found at: https://www.footballcanterbury.com.au/events/

Female coaching scholarships

Russell Lea Women's Soccer Club is aiming to help encourage more girls and women to get involved with coaching.

To help achieve this, we have scholarships available for anyone who would like to become accredited through our club! If you or someone you know may be interested, please contact Ben at secretary@rlwsc.com.au





End of Season

- Following the completion of the season, team managers are required to collect and return (clean) all players jerseys handed out at the start of the season, along with all training equipment.
- The club's presentation day and AGM will both be held in September. More details to come...

Thank you for volunteering your time to coach/manage!

Good luck this season!